# **Technical data sheet**

## Wide span cable tray WKSG 160 A2

**Item number: 6098577** 





Wide span cable tray system, perforated, with a side height of 160 mm. Straight connectors of type WRVL 160 should be ordered separately and in the appropriate quantity.

Magnetic shield insulation without cover 20 dB, with cover 50 dB.

Stainless steel

2B

Bright, treated

### Master data

Item number	6098577
Type	WKSG 165 A2
Description 1	Wide span cable tray
Description 2	perforated, floor beaded
Manufacturer	OBO
Dimension	160x500x6000
Material	Stainless steel
Surface	Bright, treated
Surface standard	
Smallest sales unit	6
Unit of quantity	Metre
Weight	1216.417 kg
Weight unit	kg/100 m

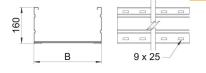
# **Technical data sheet**

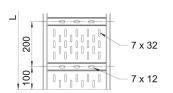
# Wide span cable tray WKSG 160 A2





### Dimensions





Dimension	160 X 500
Length	6,000 mm
Width	500 mm
Height	160 mm
Plate thickness	2 mm
Dimension B	500 mm
Dimension L	6,000 mm

### **Technical data**

Connector version	Without connectors
Mounting system fastening type	Floor Ceiling Wall
Maintain electrical functions	no
Mounting perforation in base	yes
Usable cross-section	761 cm <sup>2</sup>
Usable cross-section	76100 mm²
Rustproof steel, pickled	no
Side perforation	yes
Wide-span version	yes
Magnetic shield insulation with cover	50 dB
Magnetic shield insulation without cover	20 dB
Usable length	6000 mm
Type of connector, cable support system	Screwed

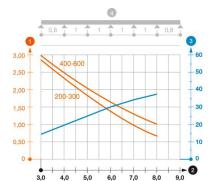
# **Technical data sheet**

## Wide span cable tray WKSG 160 A2





Loads		
	Insertable support spacings, min.	
	Insertable support spacings, max.	8 m
	Support spacing 3.0 m	3 kN/m
	Support spacing 3.5 m	2.73 kN/m
	Support spacing 4.0 m	2.5 kN/m
	Support spacing 4.5 m	2.24 kN/m
	Support spacing 5.0 m	2 kN/m
	Support spacing 6.0 m	1.6 kN/m
	Support spacing 7.0 m	1.3 kN/m
	Support spacing 8.0 m	1 kN/m



### Load diagram, wide span cable tray, type WKSG 160

- Permitted cable tray/ladder load in kN/m without man load
- 2 Support width in m
- Rail bend in mm at permitted kN/m
- Load scheme during testing
  - Load curve with cable tray/ladder width in mm
- Strut bend curve according to support width