# **Technical data sheet** Wide span cable ladder WKLG 110 A2

## Item number: 6311218



Wide span cable ladder with perforated side rails of side height of 110 mm. Fastening of cables with clamp clip, type 2056.

Straight connectors of type WRVL 110 should be ordered separately and in the appropriate quantity. Magnetic shield insulation without cover 10 dB, with cover 15 dB.

A2 Stainless steel Bright, treated

### Master data

Item number	6311218
Туре	WKLG 1160 A2
Description 1	Wide span cable ladder
Description 2	perforated side rail
Manufacturer	OBO
Dimension	110x600x6000
Material	Stainless steel
Surface	Bright, treated
Surface standard	
Smallest sales unit	6
Unit of quantity	Metre
Weight	652 kg
Weight unit	kg/100 m

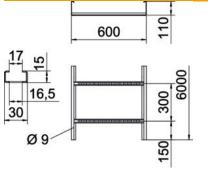
## **Technical data sheet**

Wide span cable ladder WKLG 110 A2

## Item number: 6311218



Dimensions



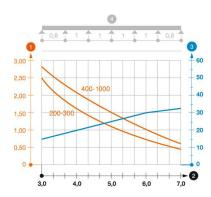
Dimension	110x600
Length	6,000 mm
Length	6,000 ft
Width	600 mm
Height	110 mm
Dimension B	600 mm
Dimension L	6,000 mm
Rung slot dimension	17.00

**Technical data** 

Version of the rungs	Profile unperforated
Side rail version	Profile (open)
Maintain electrical functions	no
Usable cross-section	566 cm <sup>2</sup>
Usable cross-section	56600 mm²
Rustproof steel, pickled	no
Side perforation	yes
Wide-span version	yes
Rail thickness	2 mm

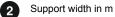
Loads

Insertable support spacings, max.	7 m
Support spacing 3.0 m	2.3 kN/m
Support spacing 3.5 m	2.25 kN/m
Support spacing 4.0 m	2.1 kN/m
Support spacing 4.5 m	1.83 kN/m
Support spacing 5.0 m	1.5 kN/m
Support spacing 6.0 m	1 kN/m
Support spacing 7.0 m	0.7 kN/m



#### Load diagram, wide span cable ladder, type WKLG 110

Permitted cable tray/ladder load in kN/m without man load



- 3 Rail bend in mm at permitted kN/m
  - Load scheme during testing

Insertable support spacings, min. 3 m

- Load curve with cable tray/ladder width in mm
- Strut bend curve according to support width