## **Technical data sheet**

### Cable tray MKS-Magic® 60 FS

Item number: 6059006



Cable tray with integrated quick fastening system. The usable length of the cable tray is 3,000 mm.

The cable tray has continuous side perforations of 7  $\times$  20 mm for the installation of additional connection and mounting components.

From a cable tray width of 200 mm with 30% hole surface, suitable for use under sprinkler systems according to VdS guideline 2092.

Continuous equipotential bonding is guaranteed without additional components. The cable tray is tested for the mounting above suspended fire protection ceilings (tray widths 100–400 mm).

The mounting version and the mounting parameters correspond to the valid certificates.

You can find additional information in our fire protection systems catalogue.





St

Steel

FS

Strip galvanized

#### Master data

Item number	6059006
Туре	MKSM 630 FS
Description 1	Cable tray MKSM
Description 2	perforated, quick connector
Manufacturer	OBO
Dimension	60x300x3050
Material	Steel
Surface	Strip galvanized
Surface standard	DIN EN 10346
Smallest sales unit	3
Unit of quantity	Metre
Weight	256.721 kg
Weight unit	kg/100 m

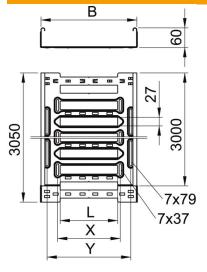
# **Technical data sheet**

# Cable tray MKS-Magic® 60 FS

**Item number: 6059006** 



### Dimensions



Length	3,050 mm
Width	300 mm
Height	60 mm
Plate thickness	1 mm
Dimension B	300 mm
Dimension L	180 mm
Dimension x	196 mm
Dimension y	262 mm

### Technical data

Connector version	Integrated connector
Mounting system fastening type	Floor Ceiling Wall
Walkable	no
Maintain electrical functions	no
With cover	no
Mounting perforation in base	yes
NATO hole pattern	no
Usable cross-section	178 cm <sup>2</sup>
Usable cross-section	17800 mm²
Rustproof steel, pickled	no
Side perforation	yes
Wide-span version	no
Magnetic shield insulation with cover	50 dB
Magnetic shield insulation without cover	20 dB
Load test type according to IEC 61537	Type II
Usable length	3000 mm
Type of connector, cable support system	Click fastening

# **Technical data sheet**

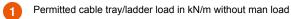
## Cable tray MKS-Magic® 60 FS

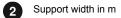
**Item number: 6059006** 



Loads		
	Insertable support spacings, min.	1.5 m
	Insertable support spacings, max.	2.5 m
	NEMA load class	8A
	Support spacing 1.5 m	1.5 kN/m
	Support spacing 2.0 m	1 kN/m
	Support spacing 2.5 m	0.7 kN/m

### Load diagram, cable tray, type MKSM 60





Rail bend in mm at permitted kN/m

Load scheme during testing

Load curve with cable tray/ladder width in mm

Strut bend curve according to support width

